£14

British Railways

SOUTHERN REGION

Signal Instruction No. 14.S.W.D.

SOUTH WESTERN DIVISION



Instructions to all concerned as to

BRINGING INTO USE NEW PANEL SIGNAL BOX AT EASTLEIGH ALSO

ALTERATIONS TO PERMANENT WAY, INTRODUCTION OF COLOUR LIGHT SIGNALS AND TRACK CIRCUIT BLOCK WORKING THROUGHOUT BETWEEN WINCHESTER CITY AND ST. DENYS ON ALL LINES

AND

ABOLITION OF SHAWFORD JUNCTION, ALLBROOK, EASTLEIGH
EAST, EASTLEIGH WEST, EASTLEIGH SOUTH, STONEHAM AND
SWAYTHLING SIGNAL BOXES, TOGETHER WITH CONVERSION
OF ST. CROSS SIGNAL BOX TO A GATE BOX
ON SUNDAY, 6th NOVEMBER, 1966

Rules 77, 78, 79 and 80 to be observed. Drivers to keep a good look-out for hand signals.

Commencing at 23.30 hours on Saturday, 5th November, 1966, alterations to the permanent way and signalling, also renaming of certain lines will be carried out as shown on the attached diagram.

White lights, which will flash only to call the attention of the Technician, will be fixed to certain apparatus.

SIGNALLING RECORD SOCIETY

<u>www.s-r-s.org.uk</u> DIGITAL ARCHIVE

This PDF Copy has been provided free of charge by David Allen in order to assist your research into UK signalling.

This file is one of a number scanned by David Allen using material from his own collection and from the collections of Phil Deaves, Robert Dey, David Ingham, Simon Lowe, John McCrickard, John Midcalf, Roger Newman, Richard Pulleyn and Chris Wolstenholmes. Thank you one and all. Many of the original documents are now in the SRS Archive or at the National Railway Museum.

You may also like to provide copies of Signalling Notices and Weekly (and periodical) Operating Notices as scans or as originals. The SRS is always willing to accept donations of any signalling or signalling related material for inclusion in the Society's Archive. Please contact the Archivist in the first instance.

For a list of PDFs currently available visit the list of <u>Weekly</u> Notices or <u>Signalling</u> Notices page.

If you have benefited from this PDF copy, why not join the Signalling Record Society and receive support for your researches and access to the Society's Archives

Members receive "The Signalling Record" six times annually plus a newsletter and have the opportunity to purchase SRS <u>books</u> and other <u>publications</u> at a discount. They also have access to back issues of The Newsletter and The Signalling Record which are only available to members. These contain a wealth of information accumulated since 1970, much of which is not readily available anywhere else.

In addition, Members have the opportunity to join signalling related visits to locations on the UK national and London Underground systems; and to other UK Railways.

To join the Signalling Record Society visit

www.s-r-s.org.uk/membform.html

SIGNAL APPLICATIONS

EASTLEIGH

Signal No.	Type R = Running S = Subsidiary	Indication	Application
20	R R	Nil Nil	From Down Main to Down Slow. Along Down Main to Down Fast.
22	R S S S	Nil 4 3 2	Along Down Slow. From Down Slow to Reception Road No. 4. From Down Slow to Reception Road No. 3. From Down Slow to Reception Road No. 2. From Down Slow to Reception Road No. 1.
24	R R S S S S	Nil 4 3 2 1	From Down Fast to Down Slow. Along Down Fast. From Down Fast to Reception Road No. 4. From Down Fast to Reception Road No. 3. From Down Fast to Reception Road No. 2. From Down Fast to Reception Road No. 1.
26	R R	T Nil	From Down Slow to Portsmouth Loop. Along Down Slow.
	R	1	From Down Slow to Down Fast.
	S S S S	S Y D	From Down Slow to Portsmouth Loop "Draw Ahead". Along Down Slow "Draw Ahead". From Down Slow to Goods Yard. From Down Slow to Down Carriage Siding.
28	R	••••	From Down Fast to Portsmouth Loop.
	R R S	Nil	From Down Fast to Down Slow. Along Down Fast. From Down Fast to Portsmouth Loop "Draw Ahead".
	S S S	Y D	From Down Fast to Down Slow "Draw Ahead". From Down Fast to Goods Yard. From Down Fast to Down Carriage Siding.

Signal No.	Type R = Running S = Subsidiary	Indication	Application	
32	R	••••	From Up Salisbury Branch to Portsmout Loop.	
	R R	I Nil	From Up Salisbury Branch to Down Slow. From Up Salisbury Branch to Down Fast.	
	S	•	From Up Salisbury Branch to Portsmou Loop "Draw-Ahead".	
	S		From Up Salisbury Branch to Down Slo	
	S S	Y D	"Draw-Ahead". From Up Salisbury Branch to Goods Yard. From Up Salisbury Branch to Down Carria, Siding.	
34	R	Nil	From Portsmouth Loop to Portsmouth Brand reversible.	
	R S	D W	From Portsmouth Loop to Down Main. From Portsmouth Loop to Down Carria, Siding. From Portsmouth Loop to Works.	
36	S	E Nil	From Portsmouth Loop to Depot Exit No. 2 From Down Slow to Portsmouth Bran.	
		•••	reversible.	
	R S S S	T D W E	From Down Slow to Down Main. From Down Slow to Down Carriage Siding. From Down Slow to Works. From Down Slow to Depot Exit No. 2.	
38	R S S	Nil W E	Along Down Fast to Down Main. From Down Fast to Works. From Down Fast to Depot Exit No. 2.	
40	R S	Nil Nil	Along Portsmouth Branch reversible to Dow Portsmouth Branch. From Portsmouth Branch reversible to Depo	
81	R	Nil	Along Up Portsmouth Branch.	
	R	•	From Up Portsmouth Branch to Portsmouth Branch reversible.	
	S	D U	From Up Portsmouth Branch to Down Sidin From Up Portsmouth Branch to Up Goods.	
83	R	Nil	From Portsmouth Branch reversible to Port mouth Loop.	
	S	SL	Shunting from Portsmouth Branch reversib to Salisbury Loop.	
	S	ÚS	Shunting from Portsmouth Branch reversibe to Up Slow.	
	S	DS PL	Shunting from Portsmouth Branch reversible to Down Slow. From Portsmouth Branch reversible to Portmouth Loop "Draw-Ahead".	

Signal No.	Type R = Running S = Subsidiary	Indication	retaribut	Application 9	Signal
63 Triok	Salo A medagence	sion a cont	31/4	2	213
85		ment mannik		mouth Branch to Sali mouth Branch to Up	
	S	S	Loop "Drav	tsmouth Branch t	
87	R-	••••	From Up Main	to Salisbury Loop.	
	R	•	From Up Main	to Up Slow.	
r Hamily	R	Nil	Along Up Main	n to Up Fast.	
	S	••••	From Up Ma Ahead ".	in to Salisbury Lo	op "Drav
	S	•	From Up Main	n to Up Slow " Dr	aw-Ahead
	Colorado				
91	R		From Up Fast	to Up Slow.	
	Red	Nil	Along Up Fast		
	Paradian ny				
93	R R	Nil	From Up Slow Along Up Slow	to Down Salisbury v.	Branch.
	R	••	From Up Slow	to Up Fast.	
		•			
95	R R	I Nil		Loop to Down Salisly Loop to Up Slow.	bury Branc
101	R R	S F		re Road to Up Slow re Road to Up Fast.	
103	R R	l Nil	From Up Fast to Up Slow. Along Up Fast.		
105	R	Nil	Along Up Slov	v.	
	es entired modern abiqued daudner R isse		From Up Slow	to Up Fast.	230
	deltas of Salyoner Great and and Contract	Contract Nil	Nos. 4, 3, 2,	Up Fast to Rece or I or to Down Slo along Up Fast or	ow or Dov

Signal No.	Type R = Running S = Subsidiary	Indication	Signal Papilication Papilicatio	
213	S	Nil	Shunting from Reception Road No. I to Up Slow or Up Fast.	
214	nough Branch to U	AiNa Up Ports	Shunting from Up Slow to Reception Roads Nos, 4, 3, 2 or 1, or to Down Slow or Down Fast or back along Up Fast or Up Slow.	
220	S	2 I S F	Shunting from Goods Roads to Goods Road No. 2. Shunting from Goods Roads to Goods Road No. 1. Shunting from Goods Road to Down Slow. Shunting from Goods Roads to Down Fast.	
222	S	Nil	Shunting from Up Fast to Goods Yard, or Down Carriage Siding or Portsmouth Loop or Down Slow or Down Fast or Up Slow.	
224	S	Nil	Shunting from Up Slow to Goods Yard or Down Carriage Siding or Portsmouth Loop or Down Slow or Down Fast or back along Up Slow or Salisbury Loop.	
225	S	S F D G	Shunting from Goods Yard to Down Salisbury Branch. Shunting from Goods Yard to Up Slow. Shunting from Goods Yard to Up Fast. Shunting from Goods Yard to Down Slow. Shunting from Goods Yard to Goods Road No. 1.	
	S	Nil	Shunting from Down Carriage Siding to Down Salisbury Branch or Up Slow or Up Fast or Down Slow or Goods Road No. 1.	
226	S	Nil	Shunting along Down Salisbury Branch (towards Signal No. 228) or Down Salisbury Siding.	
227	S	Nil	Shunting from Portsmouth Loop to Down Salisbury Branch or Up Slow or Up Fast or Down Slow.	
228	S	Nil	Shunting from Down Salisbury Branch to Goods Yard or Down Carriage Siding or Portsmouth Loop or Down Slow or Down Fast or Up Slow or Salisbury Loop.	
229	S	Nil	Shunting from Down Slow to Down Salisbury Branch or Up Slow or Up Fast or back along Down Slow.	
230	S	Nil	Shunting from Down Slow to Goods Yard or Down Carriage Siding or Portsmouth Loop or along Down Slow.	
231	S	Nil	Shunting from Down Fast to Down Salisbury Branch or Up Slow or Up Fast or Down Slow.	
238	S	Nil	Shunting along Down Carriage Siding.	
239	co Up Fast.	Nil wold gu most	Shunting from Down Carriage Siding to Down Slow or Portsmouth Loop or along Down Carriage Siding.	
TWING TO WIT	Up Fas 2 to Rece or Lorus Down S along Up Fast on	5,5 1 2011	Shunting from Works to Salisbury Loop or Up Slow or Down Fast or Down Slow or Portsmouth Loop.	

Signal No.	Type R = Running S = Subsidiary	Indication	Application	
242	S	Nil	Shunting from Up Slow to Portsmouth Branch or Portsmouth Branch of Works or Depot Exit No. 2 or Down Mai or Up Siding West.	
243	S	SL	Shunting from Depot Exit No. 2 to Salisbur	
		US DF	Shunting from Depot Exit No. 2 to Up Slov Shunting from Depot Exit No. 2 to Dow Fast.	
		DS	Shunting from Depot Exit No. 2 to Dow Slow.	
		PL	Shunting from Depot Exit No. 2 to Port mouth Loop.	
244	S	Nil	Shunting from Salisbury Loop to Portsmouth Branch reversible or Up Portsmouth Branch or Works or Depot Exit No. 2 or Down Main or Up Siding West or Carriage Sidin West.	
245	S	SL	Shunting from Depot Exit No. 1 to Salisbur Loop.	
		US DF DS	Shunting from Depot Exit No. I to Up Slov Shunting from Depot Exit No. I to Down Fas Shunting from Depot Exit No. I to Dow	
		PL	Slow. Shunting from Depot Exit No. I to Port mouth Loop.	
247	S	Nil	Shunting from Down Main to Salisbury Loc or Up Slow or Down Fast or Down Slo or Portsmouth Loop.	
249	S	Nil	Shunting from Up Siding West to Salisbur Loop or Up Slow.	
251	S	Nil	Shunting from Carriage Siding West to Salisbury Loop.	
260	S	Nil	Shunting from Field Siding or Up Goods to Goods and Carriage Sidings (towards Sign No. 264) or Depot Entrance.	
261	S	Nil	Shunting within Sidings to Down Siding of Up Goods.	
262	S	Nil	Shunting from Down Sidings to Goods and Carriage Sidings (towards Signal No. 264 or Depot Entrance.	
263	S	Nil	Shunting from Carriage Siding or Good Siding (towards Signal No. 261).	
264	S	Nil	Shunting within Sidings to Goods and Carriag Sidings or Down Portsmouth Branch.	
265	S	Nil	Shunting from Down Portsmouth Branch to Portsmouth Branch reversible or Sidings (towards Signal No. 261).	
266	S	Nil	Shunting from Up Portsmouth Branch to Depot Entrance.	
267	S '	Nil	Shunting from Depot Entrance to Up Ports mouth Branch or Portsmouth Branch reversible or Down Siding or Up Goods.	

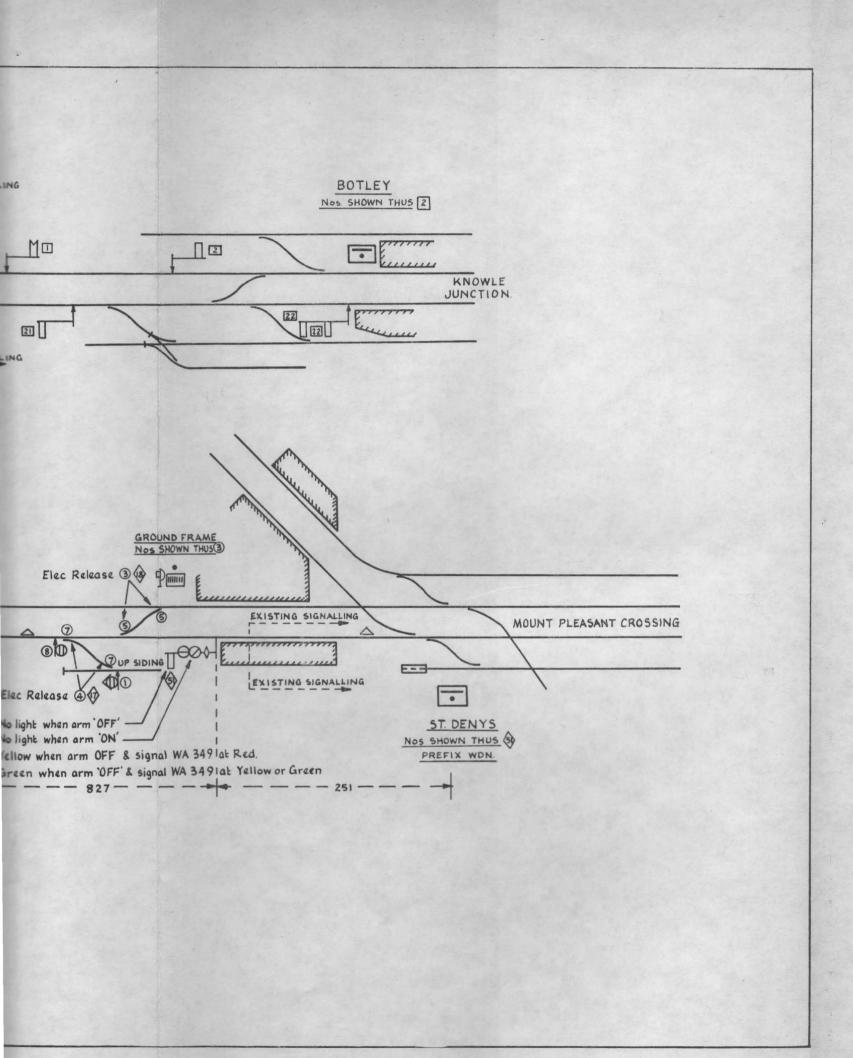
Wimbledon, October, 1966

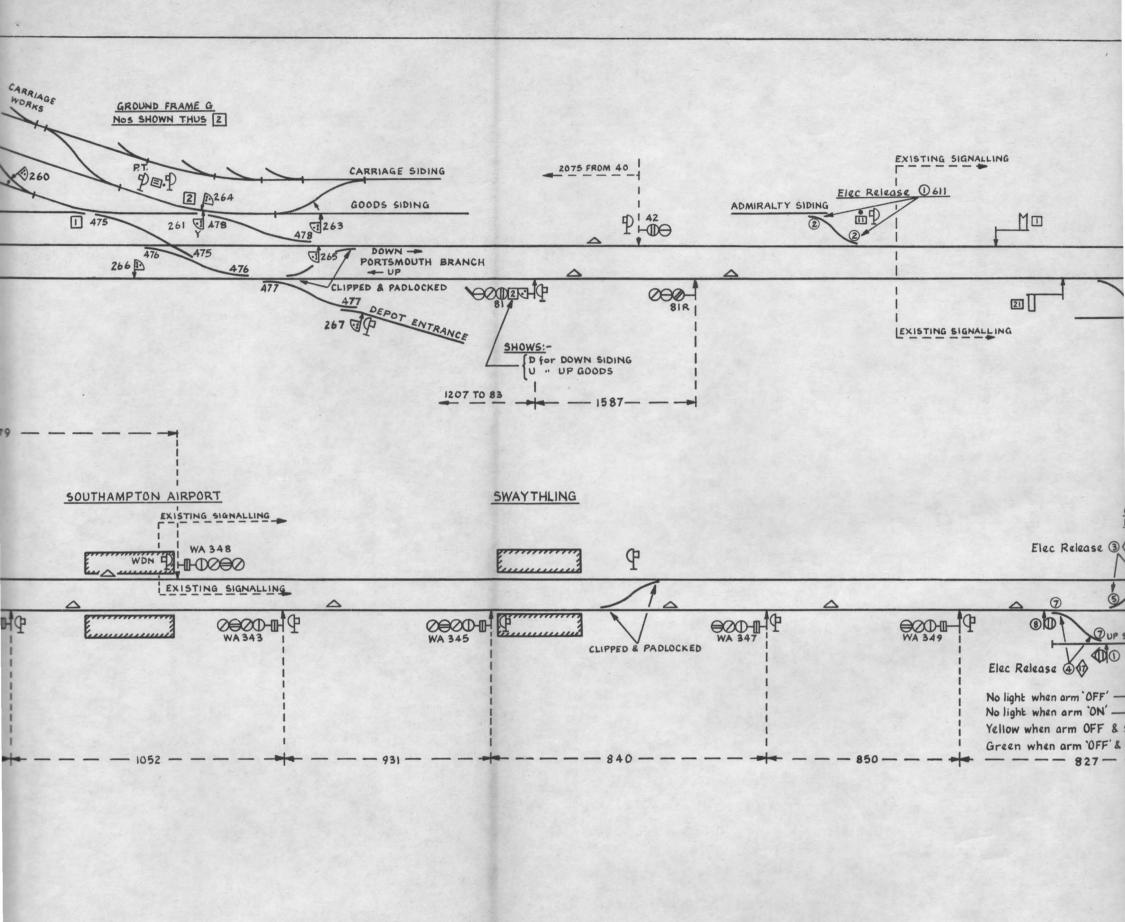
F. P. B. TAYLOR,

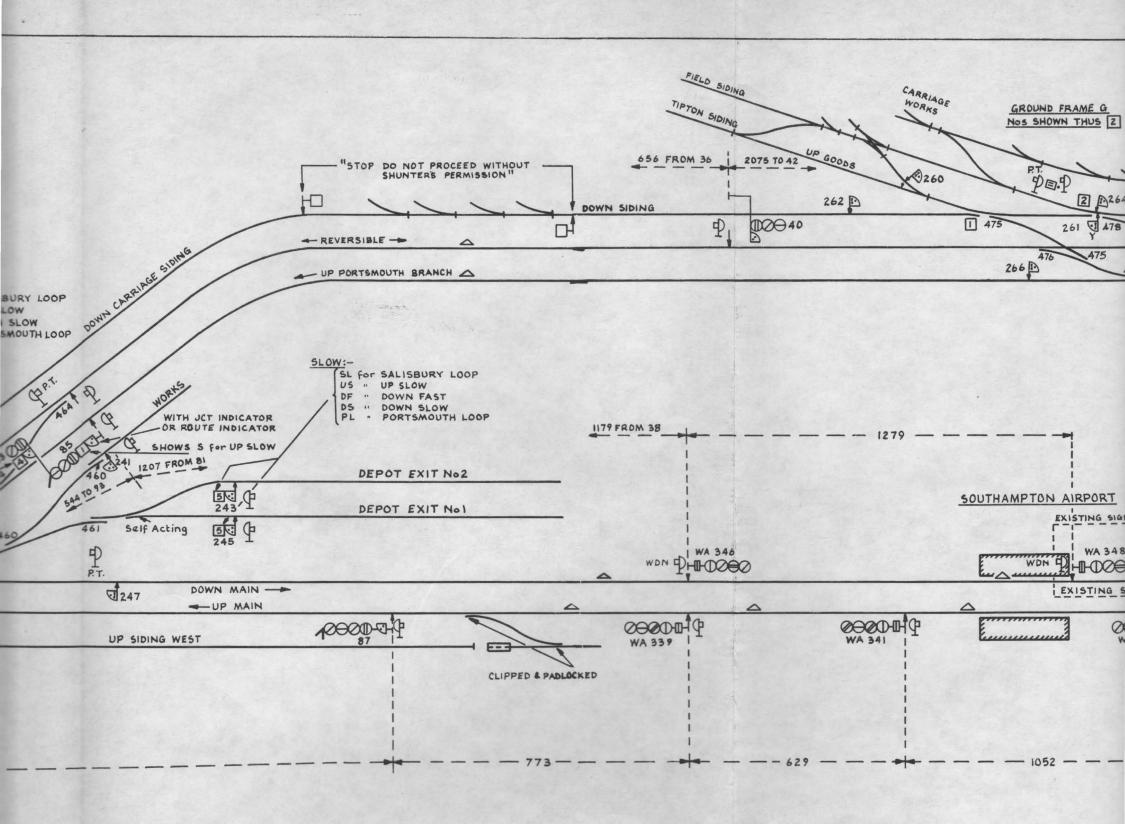
Divisional Manager.

(ELEC/R/SA15/20/2)

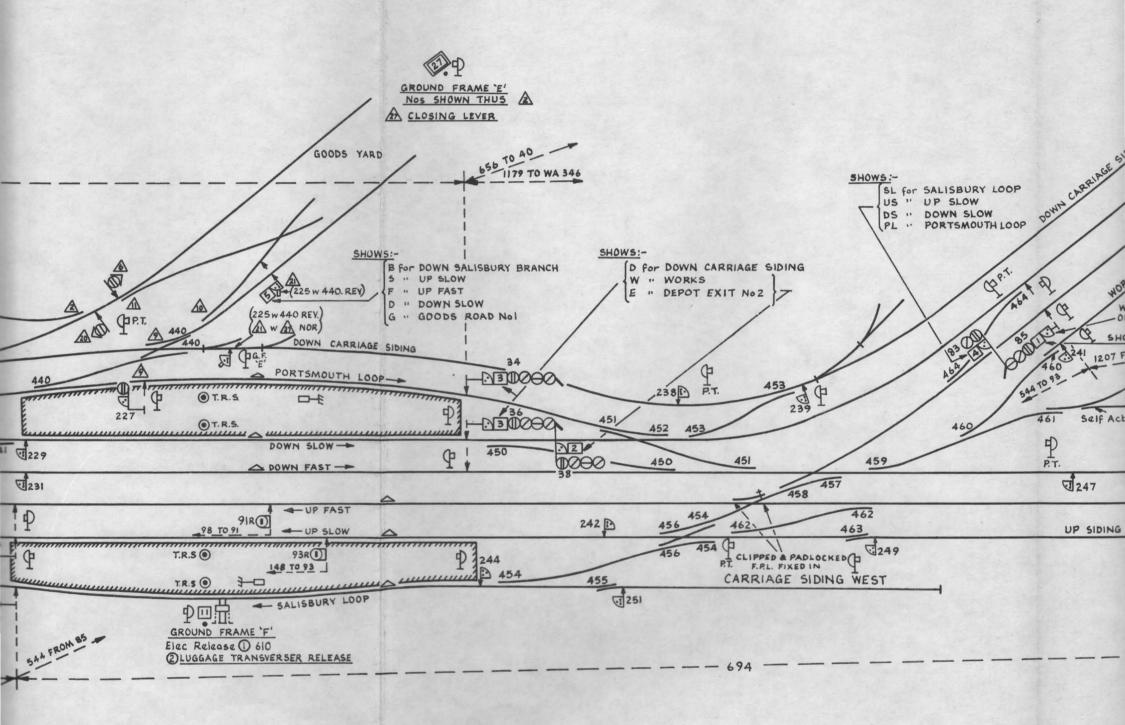
Printed by Harrison & Sons Ltd., Printers, 20–22 Bedfordbury, London, WC.2.





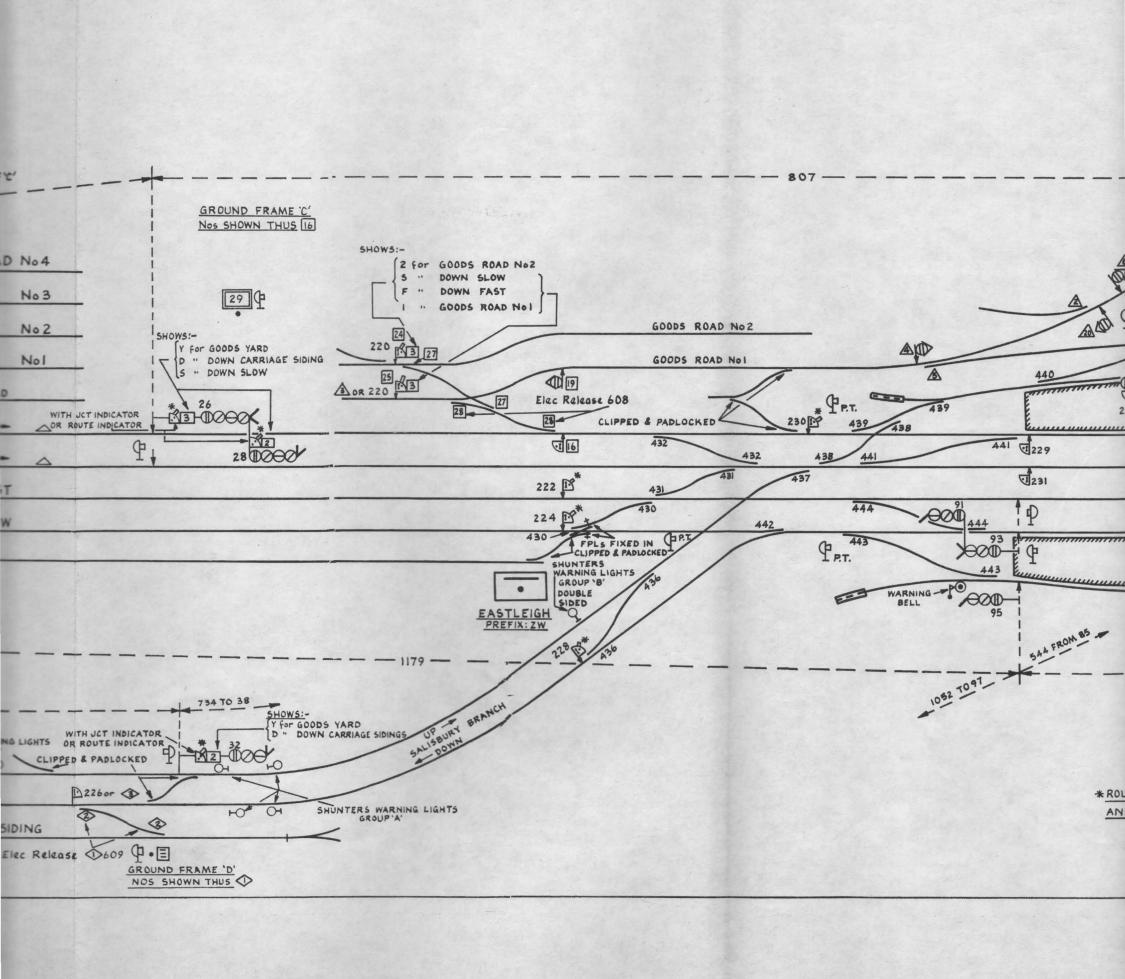


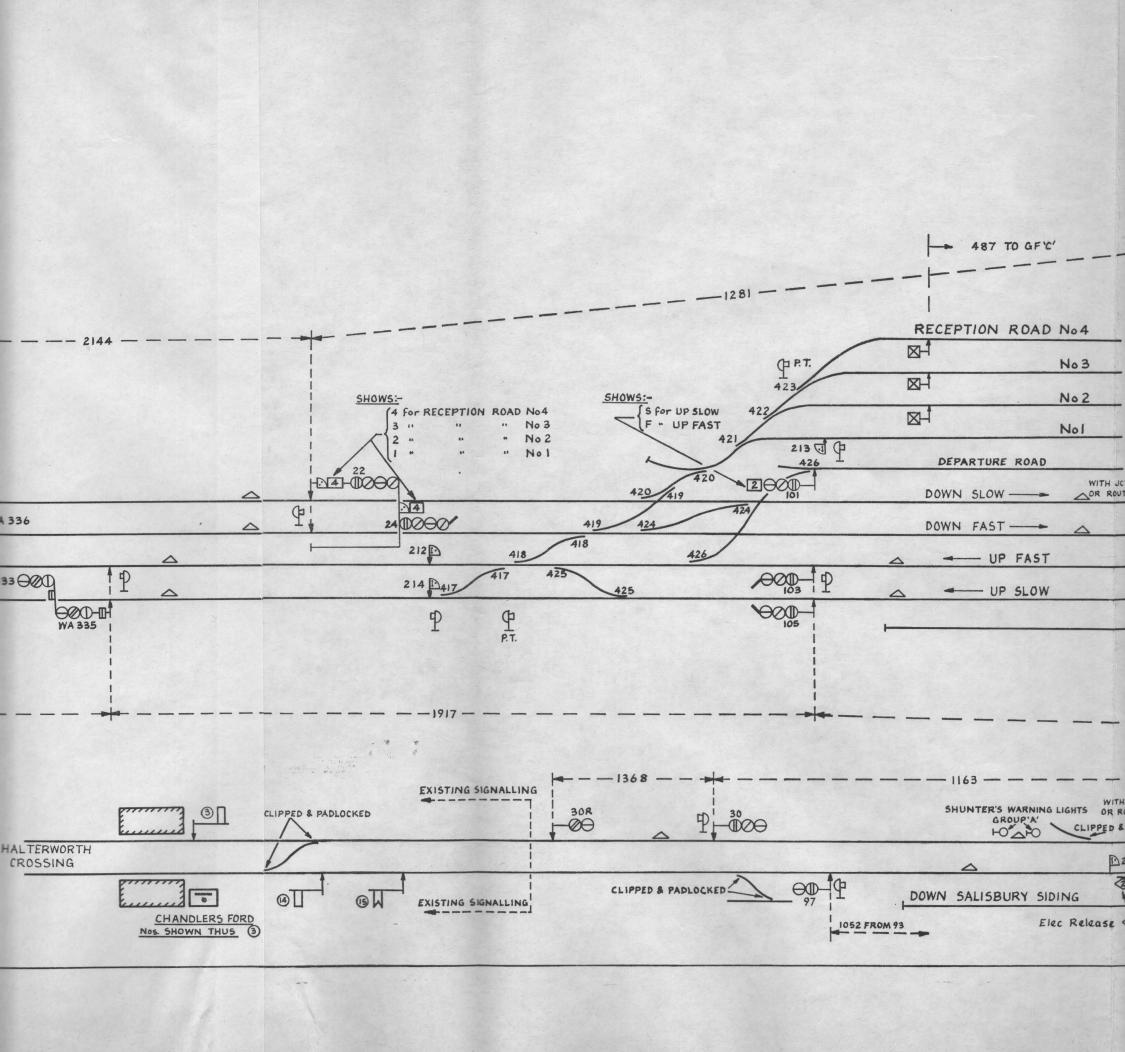
ERE SHOWN.

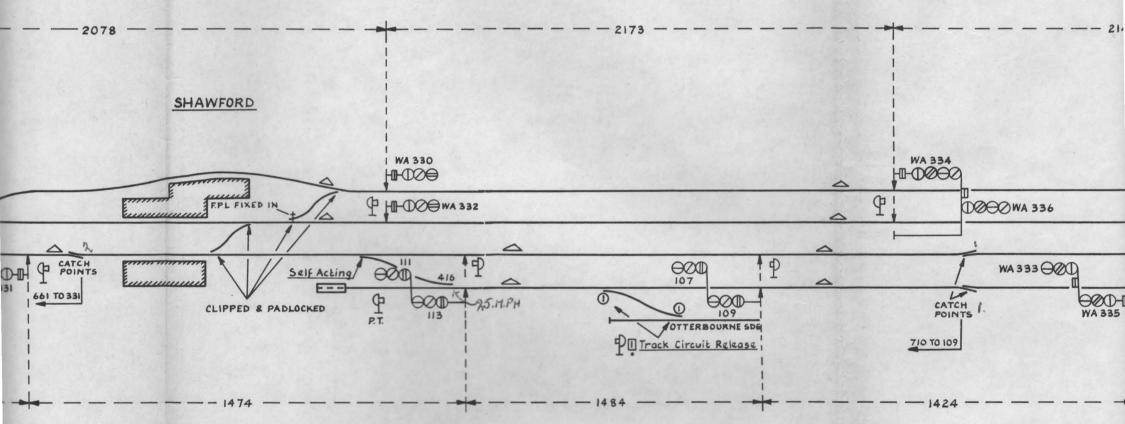


*ROUTES SLOTTED BY A FOR ROUTE GOODS YARD AND TO DOWN CARRIAGE SIDING

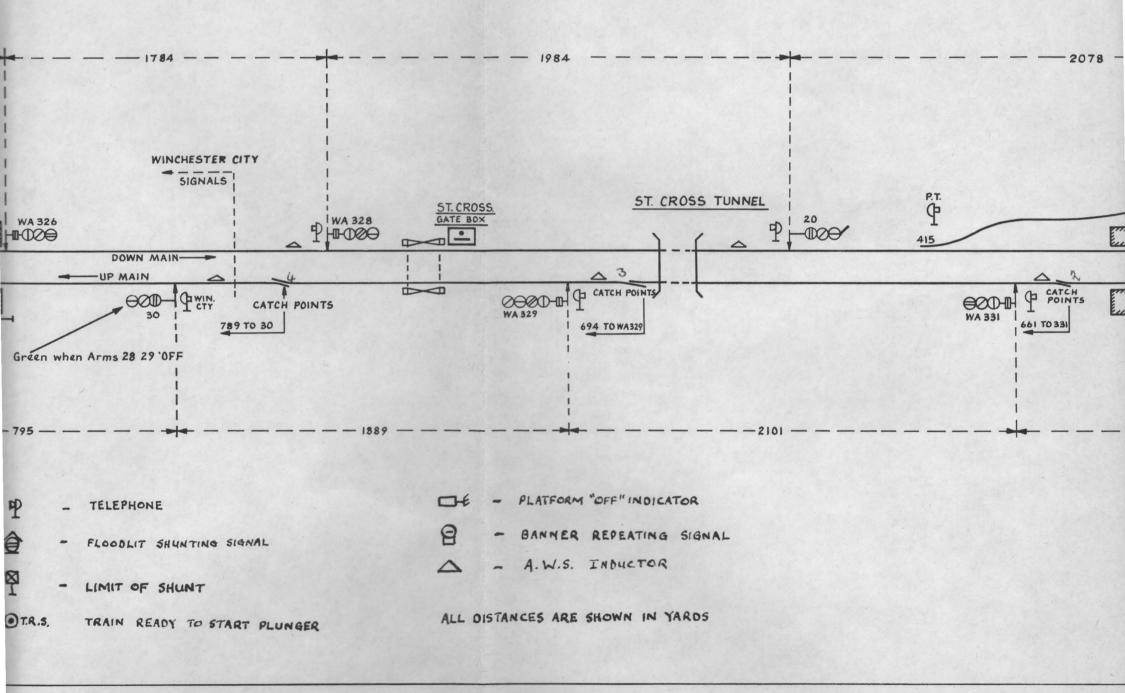
ALL TELEPHONES CONNECT TO EASTLEIGH EXCEPT WHERE SHOWN.
P.T. DENOTES POINT TESTING TELEPHONE



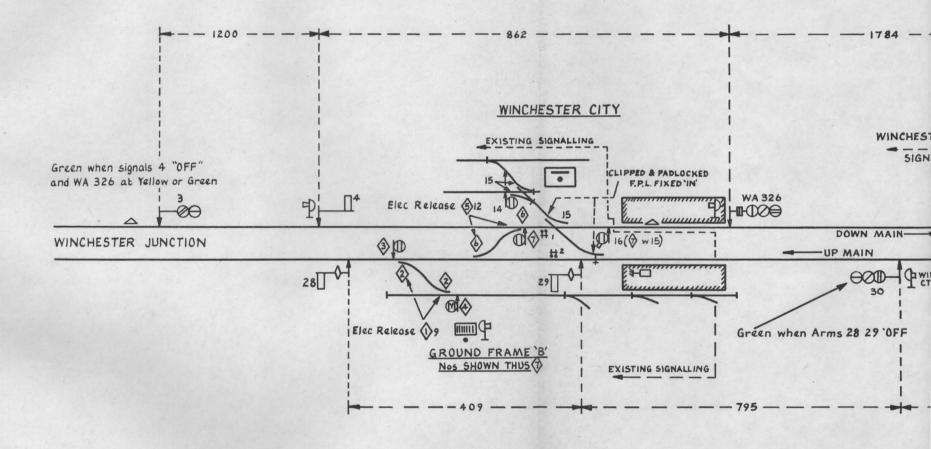




HALTERWORTH CROSSING



SIGNAL INSTRUCTION
No. 14 SWD



- TELEPHONE

- FLOODLIT SHUNTIN

- LIMIT OF SHUNT

TRAIN READY TO